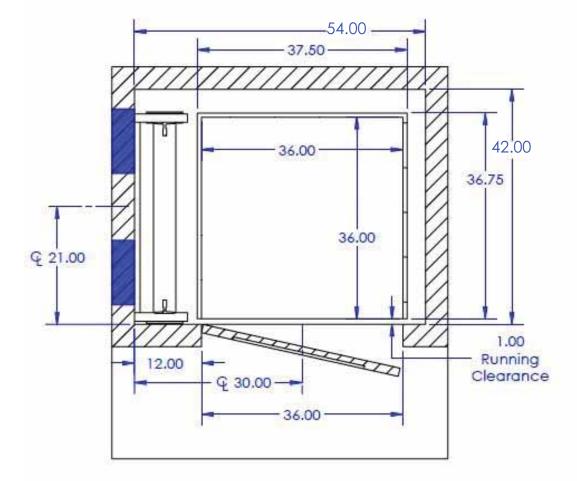
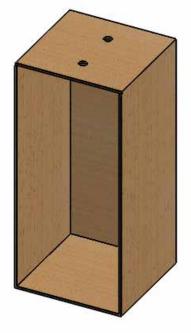
## Standard 3636L Package Specs:

- Rails stack on right side of elevator shaft 36" wide x 36" Deep Platform Size, 80" Height 3/4" finished floor allowance, 3/4" birch subfloor
- Aluminum platform
- 2 LED cab lights, automatic on/off Brushed aluminum fixtures
- •
- Emergency Phone Standard Birch wall finish
- White accordion gate
- Honeywell door interlocks
- Swing doors and jambs by others. •

# **Available Options:**

- Clear accordion gate
- 4 LED lights
- Automatic Gate Operator
- Battery Lowering w/ Emergency Lighting Flush mount door jamb kit •





AmeriGlide

Accessibility

Solutions

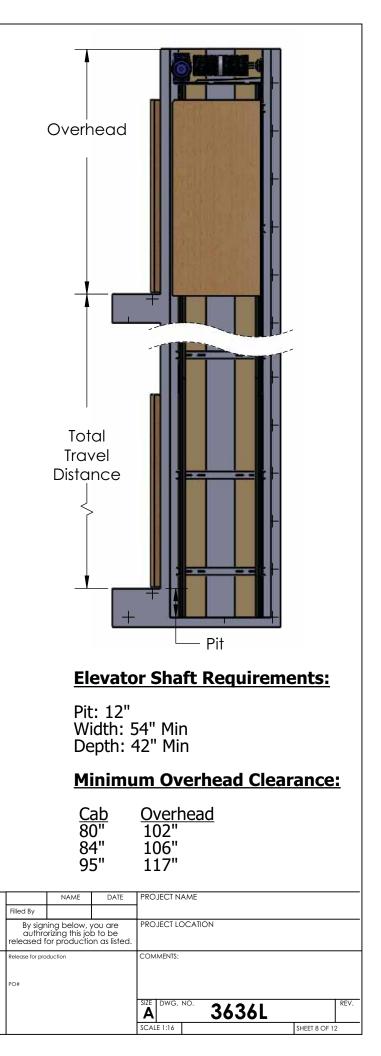
- All swing doors must comply with ASME 17.1, National Elevator Code, 3 x 5 rule or 3/4" x 3" as required by local jurisdiction. Minimum shaft sizes shown. •

٠

- Consult factory for changes to door swing or offset location. See Rail Bracket Detail sheet for anchoring and support details.
- See Electrical Requirement sheet for electrical requirements ٠
- All hoistway dimensions are inside finished clear dimensions.



- THE INFORMATION CONTAINED IN THIS DRAWING IS THE SOLE PROPERTY OF PRECISION LIFT INDUSTRIES, LLC. ANY REPRODUCTION IN PART OR AS A WHOLE WITHOUT THE WRITTEN PERMISSION OF PRECISION UFT INDUSTRIES, LLC IS PROHIBITED.

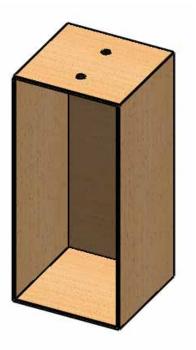


## Standard 3636R Package Specs:

- Rails stack on right side of elevator shaft 36" wide x 36" Deep Platform Size, 80" Height 3/4" finished floor allowance, 3/4" birch subfloor
- Aluminum platform
- 2 LED cab lights, automatic on/off Brushed aluminum fixtures
- •
- Emergency Phone Standard Birch wall finish •
- White accordion gate
- Honeywell door interlocks
- Swing doors and jambs by others. •

# **Available Options:**

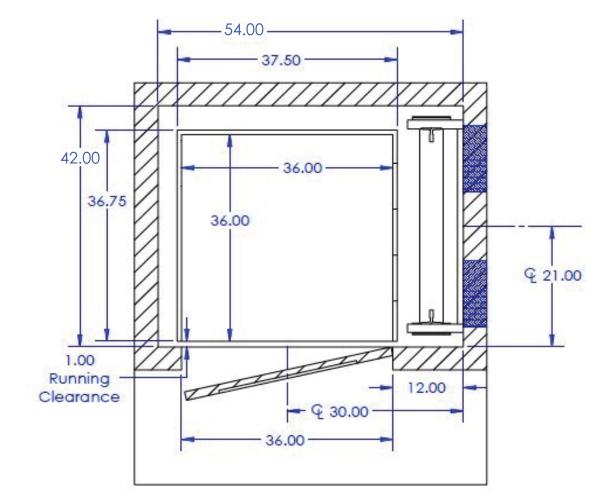
- Clear accordion gate
- 4 LED lights
- Automatic Gate Operator •
- Battery Lowering w/ Emergency Lighting Flush mount door jamb kit •
- .



AmeriGlide

Accessibility

Solutions



- All swing doors must comply with ASME 17.1, National Elevator Code, 3 x 5 rule or 3/4" x 3" as required by local jurisdiction. Minimum shaft sizes shown. ٠

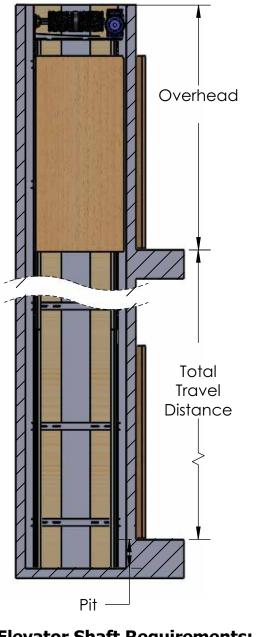
٠

- Consult factory for changes to door swing or offset location. See Rail Bracket Detail sheet for anchoring and support details. See Electrical Requirement sheet for electrical requirements
- ٠ •
- All hoistway dimensions are inside finished clear dimensions.



#### **PROPRIETARY AND CONFI**

- THE INFORMATION CONTAINED DRAWING IS THE SOLE PROPE PRECISION LIFT INDUSTRIES, ANY REPRODUCTION IN PART WHOLE WITHOUT THE WRIT PERMISSION OF PRECISION INDUSTRIES, LLC IS PROHIBI



# **Elevator Shaft Requirements:**

Pit: 12" Width: 54" Min Depth: 42" Min

<u>Cab</u>	<u>Overhead</u>
80"	102"
84"	106"
95"	117"

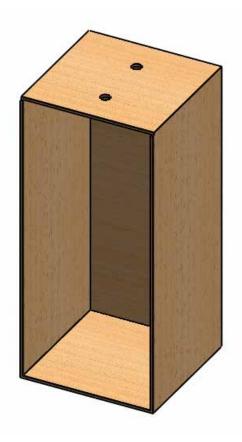
		NAME	DATE	PROJECT NA	ME			
	Filled By							
LE	By sigr authro released f	ning below, prizing this joi or productio	you are b to be on as listed.	PROJECT LO	CATION			
DENTIAL	Release for pro	duction		COMMENTS:				
D IN THIS ERTY OF , LLC. OR AS A ITTEN	PO#			SIZE DWG. N	0.	3636R		REV.
N LIFT				A		2020K		
ITED.				SCALE 1:16			SHEET 7 OF 1	2

## Standard 3636RW Package Specs:

- Rails stack on rear wall of elevator shaft 36" wide x 36" Deep Platform Size, 80" Height 3/4" finished floor allowance, 3/4" birch subfloor
- Aluminum platform 2 LED cab lights, automatic on/off Brushed aluminum fixtures
- •
- Emergency Phone Standard Birch wall finish •
- White accordion gate
- Honeywell door interlocks
- Swing doors and jambs by others. •

### **Available Options:**

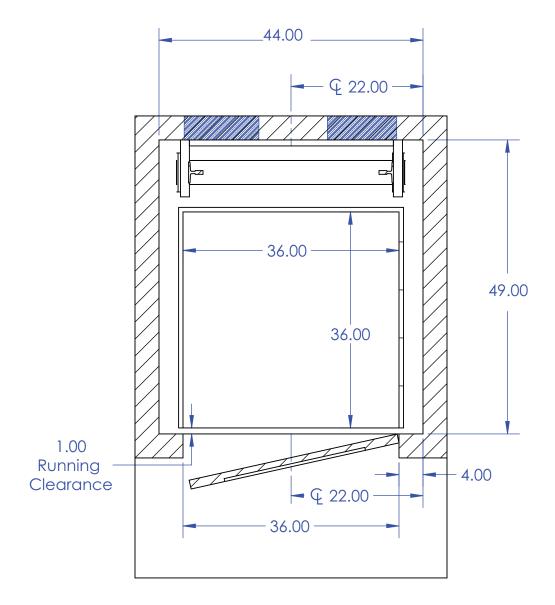
- Clear accordion gate
- 4 LED lights
- Automatic Gate Operator
- Battery Lowering w/ Emergency Lighting Flush mount door jamb kit •



AmeriGlide

Accessibility

Solutions



- All swing doors must comply with ASME 17.1, National Elevator Code, 3 x 5 rule or 3/4" x 3" as required by local justidiction. Minimum shaft sizes shown.

٠

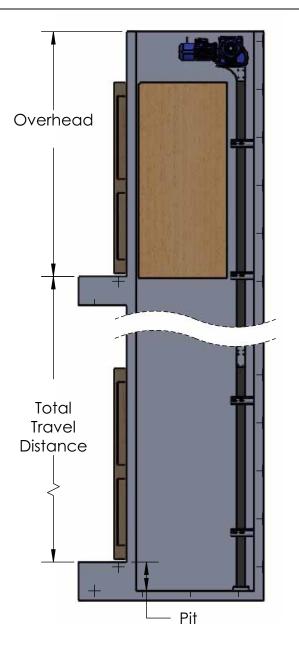
•

- Consult factory for changes to door swing or offset location. See Rail Bracket Detail sheet for anchoring and support details. See Electrical Requirement sheet for electrical requirements
- •
- All dimensions are to clear inside finished drywall ٠



#### **PROPRIETARY AND CONFI**

- THE INFORMATION CONTAINE DRAWING IS THE SOLE PROPE PRECISION LIFT INDUSTRIES, ANY REPRODUCTION IN PART WHOLE WITHOUT THE WRI PERMISSION OF PRECISION INDUSTRIES, LLC IS PROHIBI



## **Elevator Shaft Requirements:**

Pit: 12" Width: 44" Min Depth: 49"-51" Required

<u>Overhead</u> 102" 106" 117"
11/"

		NAME	DATE	PROJECT N	AME				
	Filled By								
LE	By sign authro released f	ning below, prizing this joi or productio	you are b to be on as listed.	PROJECT LO	OCATIC	DN			
DENTIAL	Release for pro	duction		COMMENTS:					
ED IN THIS ERTY OF 5, LLC. OR AS A	PO#			SIZE DWG.	NO.	0/0	/ D\\/		REV.
ITTEN N LIFT				A		363	<u>6RW</u>		
BITED.				SCALE 1:16				SHEET 10 OF 2	2

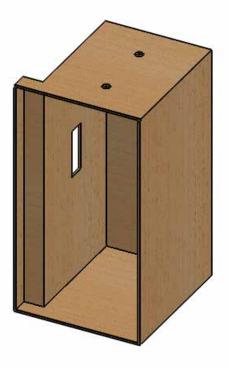
## Standard 3648L Package Specs:

- Rails stack on right side of elevator shaft 36" wide x 48" Deep Platform Size, 80" Height 3/4" finished floor allowance, 3/4" birch subfloor

- Aluminum platform 2 LED cab lights, automatic on/off Brushed aluminum fixtures
- •
- Emergency Phone Standard Birch wall finish •
- White accordion gate
- Honeywell door interlocks
- Swing doors and jambs by others. •

# **Available Options:**

- Clear accordion gate
- 4 LED lights
- Automatic Gate Operator
- Battery Lowering w/ Emergency Lighting Flush mount door jamb kit •
- .



AmeriGlide

Accessibility

Solutions

54.00 36.00 48.00 54.00 **Ç** 28.50 1.00 Running 12.00 Clearance Q 30.00 36.00

- All swing doors must comply with ASME 17.1, National Elevator Code, 3 x 5 rule or 3/4" x 3" as required by local jurisdiction. Minimum shaft sizes shown.

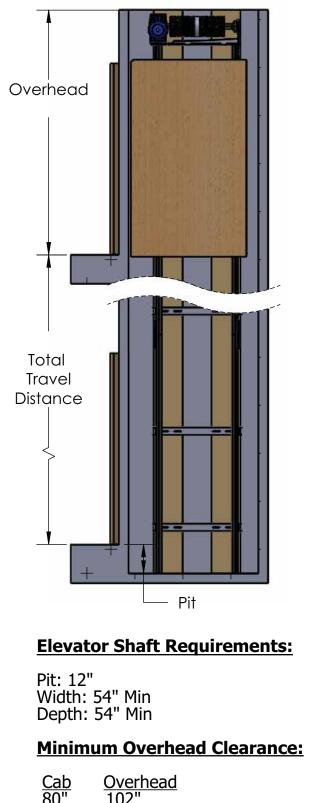
•

- Consult factory for changes to door swing or offset location. See Rail Bracket Detail sheet for anchoring and support details. See Electrical Requirement sheet for electrical requirements
- •
- All hoistway dimensions are inside finished clear dimensions.



#### **PROPRIETARY AND CONFI**

- THE INFORMATION CONTAINE DRAWING IS THE SOLE PROP PRECISION LIFT INDUSTRIES ANY REPRODUCTION IN PART WHOLE WITHOUT THE WRI PERMISSION OF PRECISIOI INDUSTRIES, LLC IS PROHIB



Overhea
102"
106"
117"

		NAME	DATE	PROJECT N	AME		
	Filled By						
LE	By sign authro released f	ing below, prizing this joi or productio	you are b to be on as listed.	PROJECT LO	DCATION		
DENTIAL	Release for production			COMMENTS:			
ED IN THIS PERTY OF S, LLC. T OR AS A HTTEN N LIFT	PO#			SIZE DWG.	<sup>NO.</sup> 3648L		EV.
BITED.				SCALE 1:16		SHEET 2 OF 12	

## Standard 3648PT Package Specs:

- Rails stack on right or left side of elevator shaft 36" wide x 48" Deep Platform Size, 80" Height 3/4" finished floor allowance, 3/4" birch subfloor
- Aluminum platform
- 2 LED cab lights, automatic on/off Brushed aluminum fixtures
- •
- Emergency Phone Standard Birch wall finish
- 2 White accordion gates
- Honeywell door interlocks
- Swing doors and jambs by others. •

### **Available Options:**

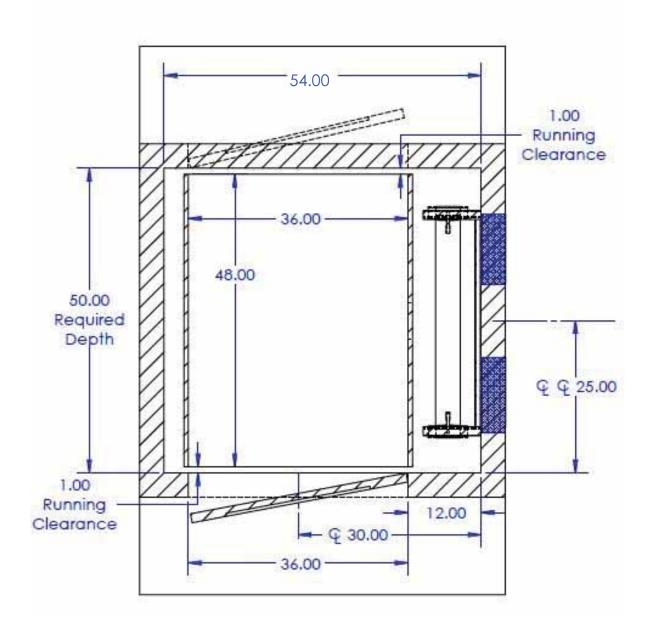
- 2 Clear accordion gates
- 4 LED lights
- 2 Automatic Gate Operators
- Battery Lowering w/ Emergency Lighting Flush mount door jamb kit •



AmeriGlide

Accessibility

Solutions



- All swing doors must comply with ASME 17.1, National Elevator Code, 3 x 5 rule or 3/4" x 3" as required by local justidiction. Minimum shaft sizes shown. ٠

•

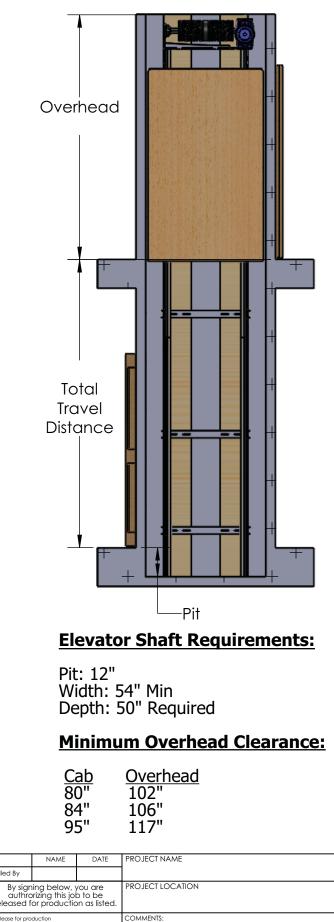
- •
- Consult factory for changes to door swing or offset location. See Rail Bracket Detail sheet for anchoring and support details.
- See Electrical Requirement sheet for electrical requirements



#### **PROPRIETARY AND CONFI**

- THE INFORMATION CONTAINED DRAWING IS THE SOLE PROPE PRECISION LIFT INDUSTRIES, ANY REPRODUCTION IN PART I WHOLE WITHOUT THE WRIT

- PERMISSION OF PRECISION LIFT INDUSTRIES, LLC IS PROHIBITED.



DENTIAL	Relec
ED IN THIS ERTY OF J, LLC.	PO#
OR AS A ITTEN N LIFT	

illed By

'RO	JECTLO	JCAIIC	N		
юм	MENTS:			 	
ize <b>A</b>	DWG.	NO.	3648PT		REV
CAL	E 1:16			SHEET 10 OF	12

## Standard 3648R Package Specs:

- Rails stack on right side of elevator shaft 36" wide x 48" Deep Platform Size, 80" Height 3/4" finished floor allowance, 3/4" birch subfloor

- Aluminum platform 2 LED cab lights, automatic on/off Brushed aluminum fixtures
- •
- Emergency Phone Standard Birch wall finish •
- White accordion gate
- Honeywell door interlocks
- Swing doors and jambs by others. •

# **Available Options:**

- Clear accordion gate
- 4 LED lights
- Automatic Gate Operator
- Battery Lowering w/ Emergency Lighting Flush mount door jamb kit •



AmeriGlide

Accessibility

Solutions

36.00 48.00 54.00 **Q** 28.50 1.00 Running 12.00 Clearance **G** 30.00 36.00

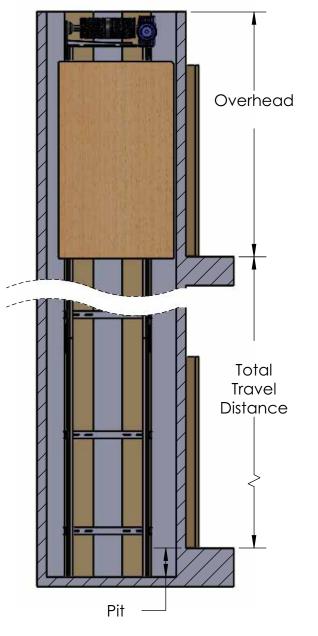
54.00

- All swing doors must comply with ASME 17.1, National Elevator Code,  $3 \times 5$  rule or  $3/4" \times 3"$  as required by local jurisdiction. •
- Minimum shaft sizes shown. Consult factory for changes to door swing or offset location. See Rail Bracket Detail sheet for anchoring and support details. See Electrical Requirement sheet for electrical requirements ٠
- ٠
- All hoistway dimensions are inside finished clear dimensions.



#### **PROPRIETARY AND CONFI**

THE INFORMATION CONTAINED DRAWING IS THE SOLE PROPE PRECISION LIFT INDUSTRIES, ANY REPRODUCTION IN PART WHOLE WITHOUT THE WRIT PERMISSION OF PRECISION INDUSTRIES, LLC IS PROHIBI



### **Elevator Shaft Requirements:**

Pit: 12" Width: 54" Min Depth: 54" Min

<u>Cab</u> 80" 84"	<u>Overhead</u> 102" 106"
84	100
95"	117"

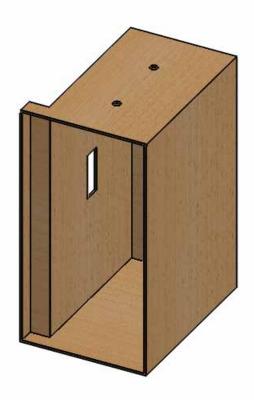
		NAME	DATE	PROJECT N	AME				
	Filled By								
LE	By sign authro released f	ning below, prizing this joi or productio	you are b to be on as listed.	PROJECT LO	OCATIC	N			
DENTIAL	Release for pro	duction		COMMENTS:					
ED IN THIS ERTY OF , LLC. OR AS A	PO#			SIZE DWG.	NO				REV.
ITTEN N LIFT				Α		364	<u>8R</u>		KLV.
BITED.				SCALE 1:16				SHEET 1 OF 12	2

## Standard 3660L Package Specs:

- Rails stack on right side of elevator shaft 36" wide x 60" Deep Platform Size, 80" Height 3/4" finished floor allowance, 3/4" birch subfloor
- Aluminum platform
- 2 LED cab lights, automatic on/off Brushed aluminum fixtures
- •
- Emergency Phone Standard Birch wall finish
- White accordion gate
- Honeywell door interlocks
- Swing doors and jambs by others. •

### **Available Options:**

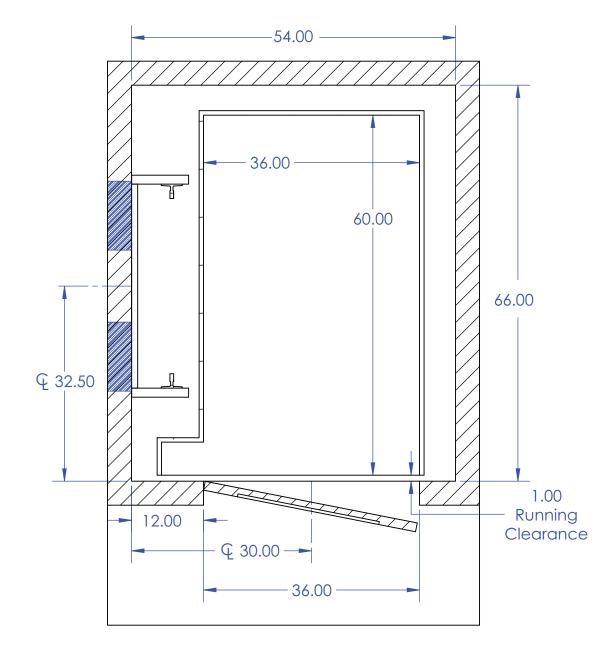
- Clear accordion gate
- 4 LED lights
- Automatic Gate Operator
- Battery Lowering w/ Emergency Lighting Flush mount door jamb kit •



AmeriGlide

Accessibility

Solutions



All swing doors must comply with ASME 17.1, National Elevator Code,  $3 \times 5$  rule or  $3/4" \times 3"$  as required by local jurisdiction. ٠

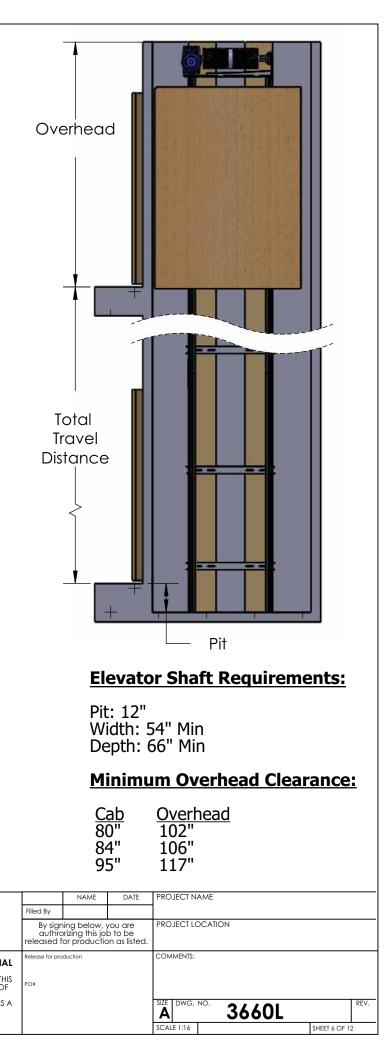
Minimum shaft sizes shown.

٠

- Consult factory for changes to door swing or offset location. See Rail Bracket Detail sheet for anchoring and support details. See Electrical Requirement sheet for electrical requirements ٠
- ٠
- All hoistway dimensions are inside finished clear dimensions.



- THE INFORMATION CONTAINED IN THIS DRAWING IS THE SOLE PROPERTY OF PRECISION LIFT INDUSTRIES, LLC. ANY REPRODUCTION IN PART OR AS A WHOLE WITHOUT THE WRITTEN PERMISSION OF PRECISION LIFT INDUSTRIES, LLC & PROHIBITED
- INDUSTRIES LLC IS PROHIBITED



## Standard 3660PT Package Specs:

- Rails stack on right or left side of elevator shaft 36" wide x 60" Deep Platform Size, 80" Height 3/4" finished floor allowance, 3/4" birch subfloor
- Aluminum platform
- 2 LED cab lights, automatic on/off Brushed aluminum fixtures
- •
- Emergency Phone Standard Birch wall finish
- 2 White accordion gates
- Honeywell door interlocks
- Swing doors and jambs by others. •

### **Available Options:**

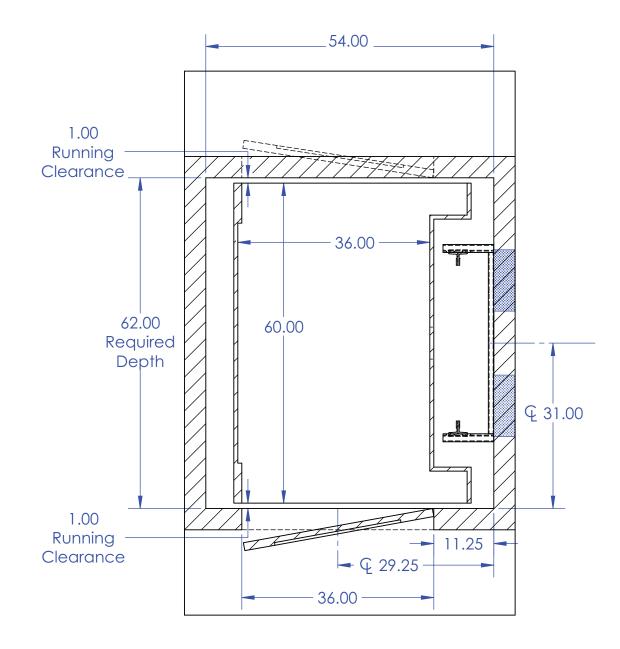
- 2 Clear accordion gates
- 4 LED lights
- 2 Automatic Gate Operators
- Battery Lowering w/ Emergency Lighting •
- Flush mount door jamb kit



AmeriGlide

Accessibility

Solutions



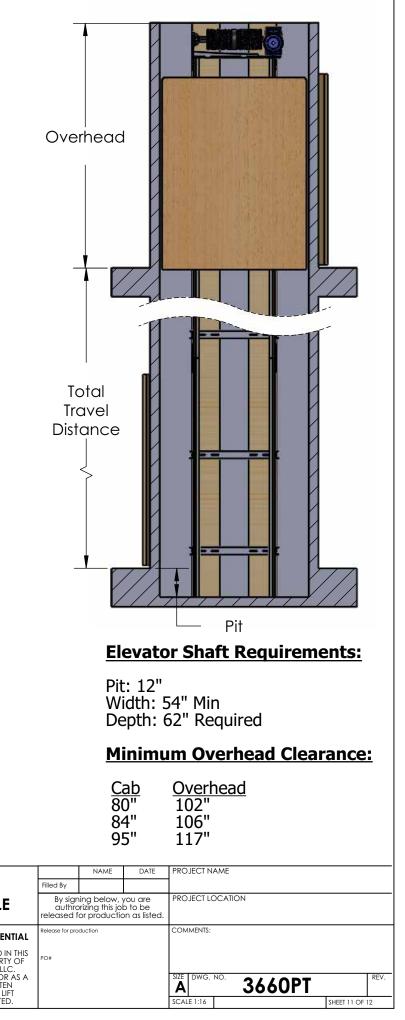
- All swing doors must comply with ASME 17.1, National Elevator Code, 3 x 5 rule or 3/4" x 3" as required by local jurisdiction. Minimum shaft sizes shown. •

٠

- Consult factory for changes to door swing or offset location. See Rail Bracket Detail sheet for anchoring and support details. See Electrical Requirement sheet for electrical requirements
- ٠ ٠
- All hoistway dimensions are inside finished clear dimensions.



- THE INFORMATION CONTAINED IN THIS DRAWING IS THE SOLE PROPERTY OF PRECISION LIFT INDUSTRIES, LLC. ANY REPRODUCTION IN PART OR AS A WHOLE WITHOUT THE WRITTEN PERMISSION OF PRECISION LIFT INDUSTRIES, LLC & PROUBIETED
- - INDUSTRIES LLC IS PROHIBITED



## Standard 3660R Package Specs:

- Rails stack on right side of elevator shaft 36" wide x 60" Deep Platform Size, 80" Height 3/4" finished floor allowance, 3/4" birch subfloor
- Aluminum platform
- 2 LED cab lights, automatic on/off Brushed aluminum fixtures
- •
- Emergency Phone Standard Birch wall finish •
- White accordion gate
- Honeywell door interlocks
- Swing doors and jambs by others. •

#### **Available Options:**

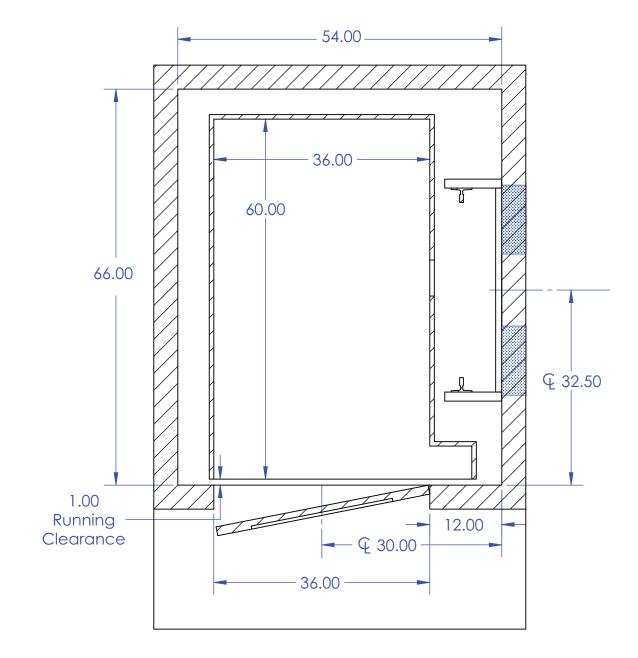
- Clear accordion gate
- 4 LED lights
- Automatic Gate Operator
- Battery Lowering w/ Emergency Lighting Flush mount door jamb kit •
- .



AmeriGlide

Accessibility

Solutions



- All swing doors must comply with ASME 17.1, National Elevator Code, 3 x 5 rule or 3/4" x 3" as required by local jurisdiction. Minimum shaft sizes shown.

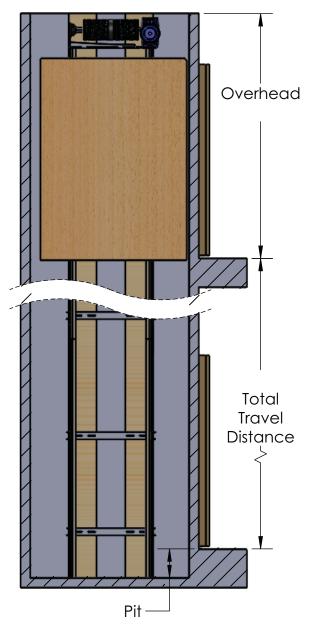
٠

- ٠
- Consult factory for changes to door swing or offset location. See Rail Bracket Detail sheet for anchoring and support details. See Electrical Requirement sheet for electrical requirements ٠
- All hoistway dimensions are inside finished clear dimensions.



#### **PROPRIETARY AND CONFI**

- THE INFORMATION CONTAINE DRAWING IS THE SOLE PROPE PRECISION LIFT INDUSTRIES, ANY REPRODUCTION IN PART WHOLE WITHOUT THE WRI PERMISSION OF PRECISION INDUSTRIES, LLC IS PROHIB



### **Elevator Shaft Requirements:**

Pit: 12" Width: 54" Min Depth: 66" Min

<u>Cab</u>	<u>Overhead</u>
80"	102"
84"	106"
05"	117"
95"	117"

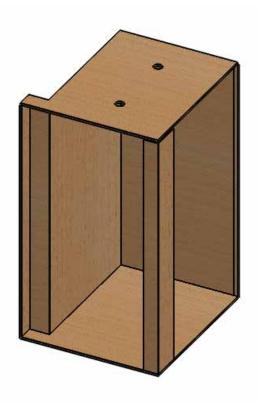
		NAME	DATE	PROJECT N	AME		
	Filled By						
LE	By sign authro released f	ing below, y prizing this jol or productio	/ou are o to be on as listed.	PROJECT LO	DCATION		
DENTIAL	Release for pro	duction		COMMENTS:			
ED IN THIS PERTY OF 5, LLC. T OR AS A ITTEN	PO#			SIZE DWG.	<sup>№.</sup> 3660R		REV.
n lift				A	JOOUK		
BITED.				SCALE 1:16		SHEET 5 OF 12	2

## Standard 4254L90 Package Specs:

- Rails stack on rear side of elevator shaft
- 42" wide x 54" Deep Platform Size, 80" Height 3/4" finished floor allowance, 3/4" birch subfloor
- Aluminum platform
- 2 LED cab lights, automatic on/off Brushed aluminum fixtures
- •
- Emergency Phone Standard Birch wall finish
- 2 White accordion gates
- Honeywell door interlocks
- Swing doors and jambs by others. •

#### **Available Options:**

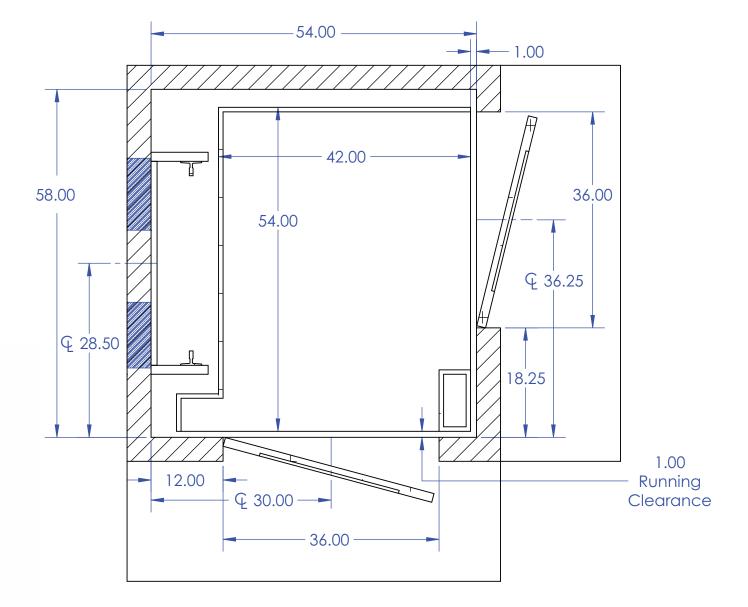
- 2 Clear accordion gates
- 4 LED lights
- 2 Automatic Gate Operators
- Battery Lowering w/ Emergency Lighting •
- Flush mount door jamb kit



AmeriGlide

Accessibility

Solutions



- All swing doors must comply with ASME 17.1, National Elevator Code, 3 x 5 rule or 3/4" x 3" as required by local jurisdiction. Minimum shaft sizes shown.

•

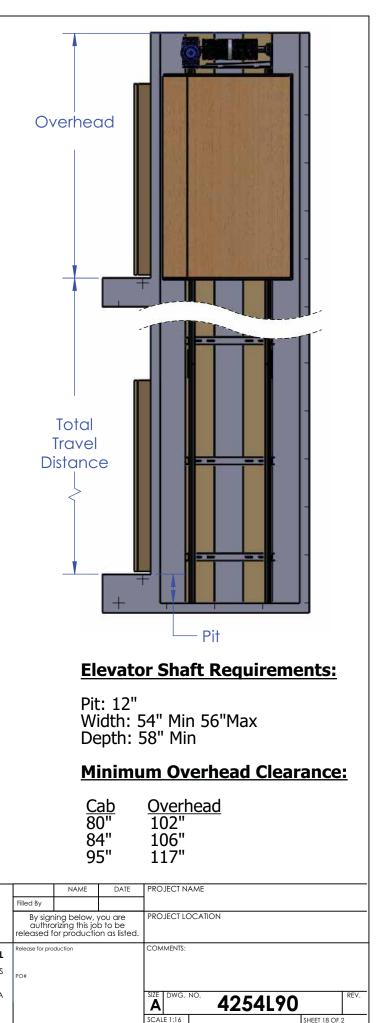
•

•

- Consult factory for changes to door swing or offset location. See Rail Bracket Detail sheet for anchoring and support details. See Electrical Requirement sheet for electrical requirements.
- - All dimensions are inside clear finished dimensions. ٠



- THE INFORMATION CONTAINED IN THIS DRAWING IS THE SOLE PROPERTY OF PRECISION LIFT INDUSTRIES, LLC. ANY REPRODUCTION IN PART OR AS A WHOLE WITHOUT THE WRITTEN
- PERMISSION OF PRECISION LIFT INDUSTRIES LLC IS PROHIBITED



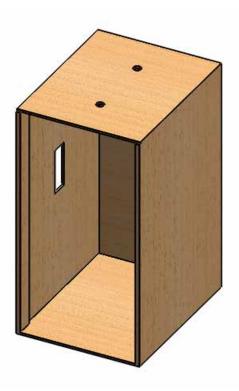
## Standard 4254L Package Specs:

- Rails stack on right side of elevator shaft 42" wide x 54" Deep Platform Size, 80" Height 3/4" finished floor allowance, 3/4" birch subfloor

- Aluminum platform 2 LED cab lights, automatic on/off Brushed aluminum fixtures
- •
- Emergency Phone Standard Birch wall finish
- White accordion gate
- Honeywell door interlocks
- Swing doors and jambs by others. •

#### **Available Options:**

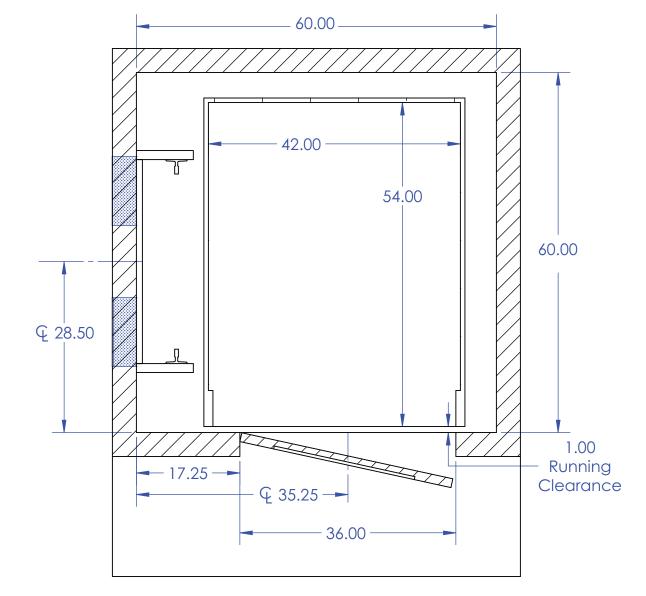
- Clear accordion gate
- 4 LED lights
- Automatic Gate Operator
- Battery Lowering w/ Emergency Lighting Flush mount door jamb kit •



AmeriGlide

Accessibility

Solutions



- All swing doors must comply with ASME 17.1, National Elevator Code, 3 x 5 rule or 3/4" x 3" as required by local jurisdiction. Minimum shaft sizes shown. ٠

٠

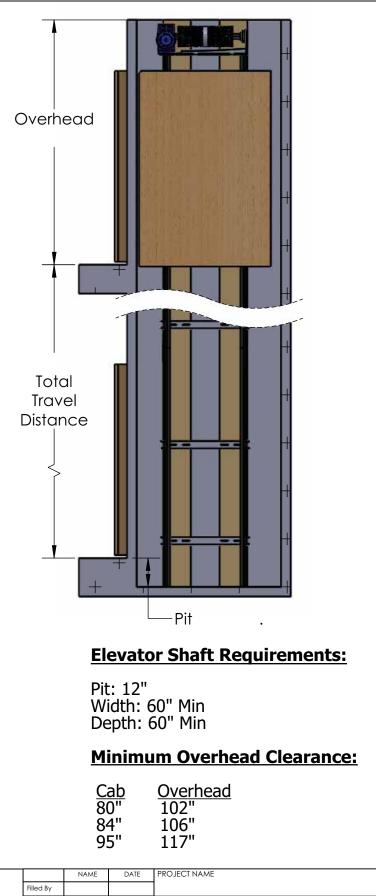
٠

- Consult factory for changes to door swing or offset location. See Rail Bracket Detail sheet for anchoring and support details. See Electrical Requirement sheet for electrical requirements
- ٠
- All hoistway dimensions are inside finished clear dimensions.



#### **PROPRIETARY AND CONFI**

- THE INFORMATION CONTAINED DRAWING IS THE SOLE PROPE PRECISION LIFT INDUSTRIES, ANY REPRODUCTION IN PART WHOLE WITHOUT THE WRIT PERMISSION OF PRECISION INDUSTRIES, LLC IS PROHIBI



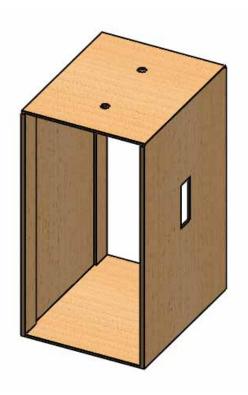
	Filled By								
LE	By signing below, you are authrorizing this job to be released for production as listed.			PROJECT LOCATION					
DENTIAL	Release for pro	duction		COMMENTS:					
ED IN THIS ERTY OF , LLC. OR AS A ITTEN N LIFT	PO#			SIZE DWG. NO.	4254L			REV.	
SITED				SCALE 1.16		2	HEFT & OF 12	,	

## Standard 4254PT Package Specs:

- Rails stack on right side of elevator shaft 42" wide x 54" Deep Platform Size, 80" Height 3/4" finished floor allowance, 3/4" birch subfloor
- Aluminum platform
- 2 LED cab lights, automatic on/off Brushed aluminum fixtures
- •
- Emergency Phone Standard Birch wall finish
- White accordion gate
- Honeywell door interlocks
- Swing doors and jambs by others. •

### **Available Options:**

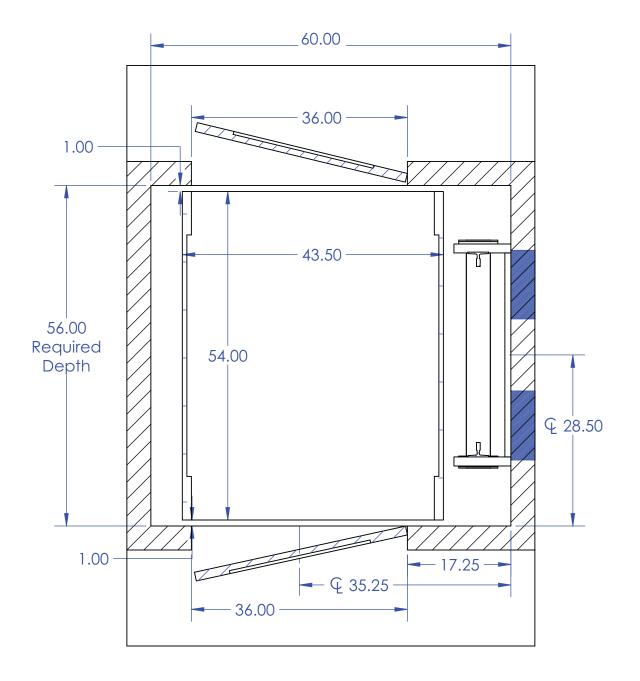
- Clear accordion gate
- 4 LED lights
- Automatic Gate Operator
- Battery Lowering w/ Emergency Lighting Flush mount door jamb kit •



AmeriGlide

Accessibility

Solutions



- All swing doors must comply with ASME 17.1, National Elevator Code,  $3 \times 5$  rule or  $3/4" \times 3"$  as required by local jurisdiction.
- Minimum shaft sizes shown.

٠

•

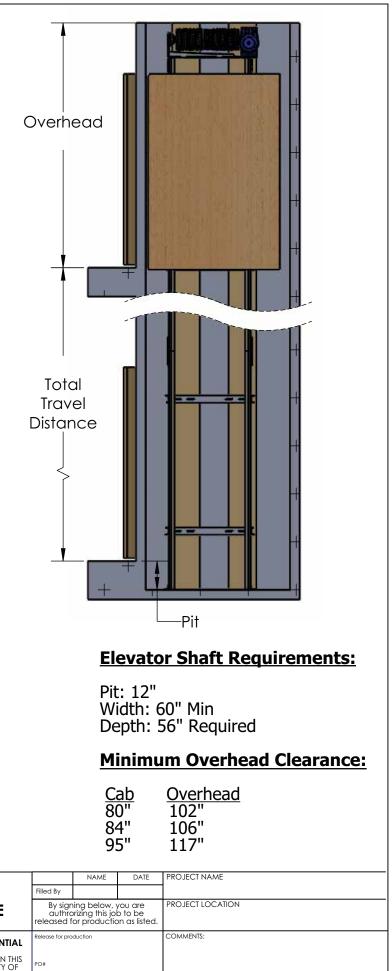
•

- Consult factory for changes to door swing or offset location. See Rail Bracket Detail sheet for anchoring and support details.
- See Electrical Requirement sheet for electrical requirements. •
- All hoistway dimensions are inside finished clear dimensions. ٠



- THE INFORMATION CONTAINED IN THIS DRAWING IS THE SOLE PROPERTY OF PRECISION LIFT INDUSTRIES, LLC. ANY REPRODUCTION IN PART OR AS A WHOLE WITHOUT THE WRITTEN PERMISSION OF PRECISION LIFT INDUSTRIES, LLC & PROHIBITED

  - INDUSTRIES LLC IS PROHIBITED



size	DWG.	NO.	4254PT
SCAL	E 1:16		

## Standard 4254R90 Package Specs:

- Rails stack on rear side of elevator shaft
- 42" wide x 54" Deep Platform Size, 80" Height 3/4" finished floor allowance, 3/4" birch subfloor
- Aluminum platform
- 2 LED cab lights, automatic on/off Brushed aluminum fixtures
- •
- Emergency Phone Standard Birch wall finish
- 2 White accordion gates
- Honeywell door interlocks
- Swing doors and jambs by others. •

### **Available Options:**

- 2 Clear accordion gates
- 4 LED lights
- 2 Automatic Gate Operators
- Battery Lowering w/ Emergency Lighting •
- Flush mount door jamb kit



AmeriGlide

Accessibility

Solutions

58.00 1.00 42.00 36.00 58.00 54.00 **G** 36.25 **Q** 28.50 18.25 1.00 12.00 Running Clearance **G** 30.00 36.00

- All swing doors must comply with ASME 17.1, National Elevator Code, 3 x 5 rule or 3/4" x 3" as required by local jurisdiction. Minimum shaft sizes shown.

•

•

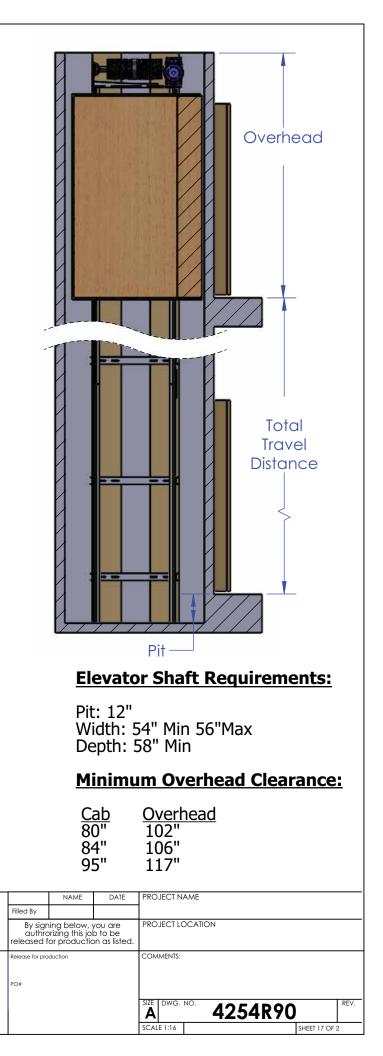
•

•

- Consult factory for changes to door swing or offset location. See Rail Bracket Detail sheet for anchoring and support details. See Electrical Requirement sheet for electrical requirements.
- - All dimensions are inside clear finished dimensions.



- THE INFORMATION CONTAINED IN THIS DRAWING IS THE SOLE PROPERTY OF PRECISION LIFT INDUSTRIES, LLC. ANY REPRODUCTION IN PART OR AS A WHOLE WITHOUT THE WRITTEN
- PERMISSION OF PRECISION LIFT INDUSTRIES LLC IS PROHIBITED



## Standard 4254R Package Specs:

- Rails stack on right side of elevator shaft 42" wide x 54" Deep Platform Size, 80" Height 3/4" finished floor allowance, 3/4" birch subfloor

- Aluminum platform 2 LED cab lights, automatic on/off Brushed aluminum fixtures
- •
- Emergency Phone Standard Birch wall finish
- White accordion gate
- Honeywell door interlocks
- Swing doors and jambs by others. •

### **Available Options:**

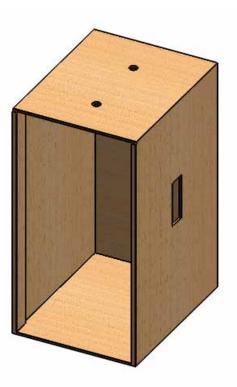
Clear accordion gate

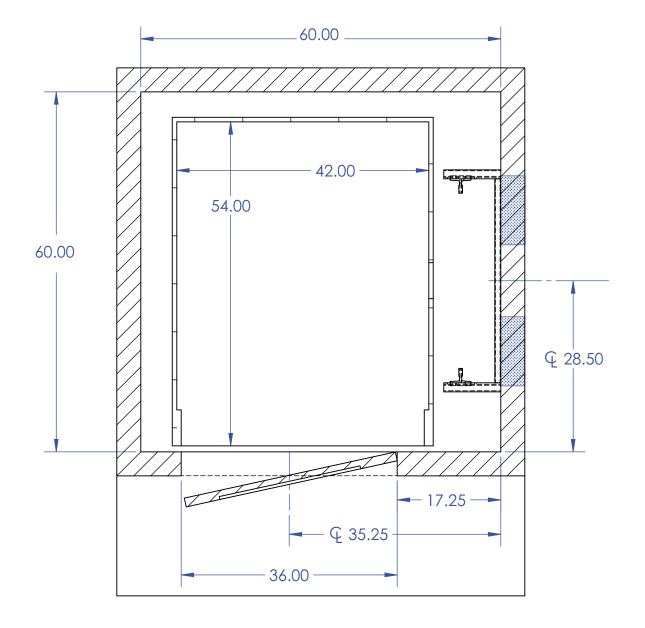
AmeriGlide

Accessibility

Solutions

- 4 LED lights
- Automatic Gate Operator
- Battery Lowering w/ Emergency Lighting Flush mount door jamb kit •





- All swing doors must comply with ASME 17.1, National Elevator Code, 3 x 5 rule or 3/4" x 3" as required by local jurisdiction. Minimum shaft sizes shown. ٠

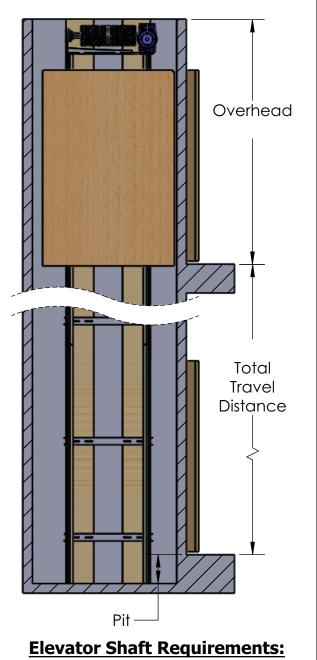
٠

- ٠
- Consult factory for changes to door swing or offset location. See Rail Bracket Detail sheet for anchoring and support details. See Electrical Requirement sheet for electrical requirements ٠
- All hoistway dimensions are inside finished clear dimensions. •



#### **PROPRIETARY AND CONFI**

- THE INFORMATION CONTAINED DRAWING IS THE SOLE PROPE PRECISION LIFT INDUSTRIES, ANY REPRODUCTION IN PART WHOLE WITHOUT THE WRII PERMISSION OF PRECISION INDUSTRIES, LLC IS PROHIBI



Pit: 12" Width: 60" Min

Depth: 60" Min

<u>Cab</u> 80"	Overhead 102"
84"	106"
95"	117"

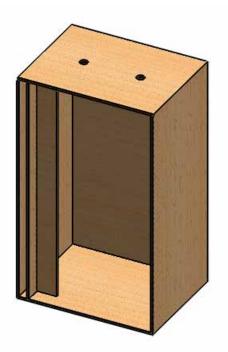
		NAME	DATE	PROJECT N	AME		
	Filled By						
LE	By signing below, you are authrorizing this job to be released for production as listed.		PROJECT LO	DCATION			
DENTIAL	Release for production			COMMENTS:			
ED IN THIS ERTY OF , LLC. OR AS A	PO#			SIZE DWG.		 	REV.
ITTEN N LIFT				Α	<u> </u>		
BITED.				SCALE 1:16		SHEET 3 OF 12	2

## Standard 4836L Package Specs:

- Rails stack on rear side of elevator shaft
- 48" wide x 36" Deep Platform Size, 80" Height 3/4" finished floor allowance, 3/4" birch subfloor
- Aluminum platform
- 2 LED cab lights, automatic on/off Brushed aluminum fixtures
- •
- Emergency Phone Standard Birch wall finish •
- White accordion gate
- Honeywell door interlocks
- Swing doors and jambs by others. •

### **Available Options:**

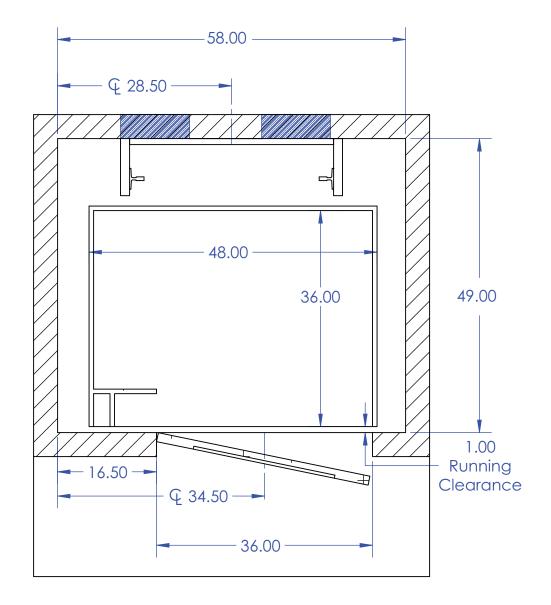
- Clear accordion gate
- 4 LED lights
- Automatic Gate Operator
- Battery Lowering w/ Emergency Lighting Flush mount door jamb kit •



AmeriGlide

Accessibility

Solutions



- All swing doors must comply with ASME 17.1, National Elevator Code, 3 x 5 rule or 3/4" x 3" as required by local jurisdiction. Minimum shaft sizes shown.

٠

٠

•

•

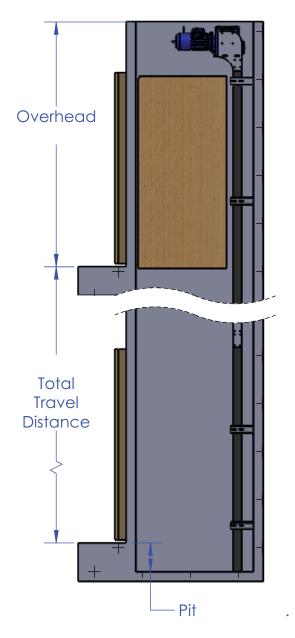
•

- Consult factory for changes to door swing or offset location. See Rail Bracket Detail sheet for anchoring and support details. See Electrical Requirement sheet for electrical requirements.
- - All dimensions are inside clear finished dimensions.



#### **PROPRIETARY AND CONFI**

THE INFORMATION CONTAINE DRAWING IS THE SOLE PROPE PRECISION LIFT INDUSTRIES, ANY REPRODUCTION IN PART WHOLE WITHOUT THE WRI PERMISSION OF PRECISION INDUSTRIES, LLC IS PROHIBI



### **Elevator Shaft Requirements:**

Pit: 12" Width: 58" Min Depth: 49" Min 51" Max

<u>Cab</u>	<u>Overhead</u>
80"	102"
84"	106"
95"	117"
95"	117"

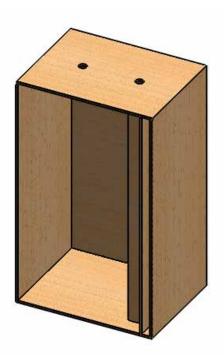
		NAME	DATE	PROJECT N	AME			
	Filled By							
LE	By signing below, you are authrorizing this job to be released for production as listed.		PROJECT LOCATION					
DENTIAL	Release for pro	duction		COMMENTS:				
ED IN THIS ERTY OF 5, LLC. OR AS A	PO#			SIZE DWG.	<sup>NO.</sup> 10211			REV.
itten N Lift				A	<u> </u>			
BITED.				SCALE 1:16			SHEET 14 OF 2	2

## Standard 4836R Package Specs:

- Rails stack on rear side of elevator shaft
- 48" wide x 36" Deep Platform Size, 80" Height 3/4" finished floor allowance, 3/4" birch subfloor
- Aluminum platform
- 2 LED cab lights, automatic on/off Brushed aluminum fixtures
- •
- Emergency Phone Standard Birch wall finish
- White accordion gate
- Honeywell door interlocks
- Swing doors and jambs by others. •

#### **Available Options:**

- Clear accordion gate
- 4 LED lights
- Automatic Gate Operator
- Battery Lowering w/ Emergency Lighting Flush mount door jamb kit •



AmeriGlide

Accessibility

Solutions

58.00 **Q** 28.50 48.00 49.00 36.00 1.00 Running - 16.50 Clearance - 🤆 34.50 36.00

- All swing doors must comply with ASME 17.1, National Elevator Code, 3 x 5 rule or 3/4" x 3" as required by local jurisdiction. Minimum shaft sizes shown. ٠

•

•

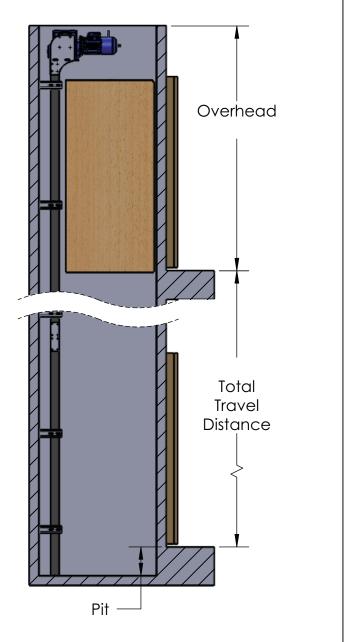
•

- Consult factory for changes to door swing or offset location. See Rail Bracket Detail sheet for anchoring and support details. See Electrical Requirement sheet for electrical requirements.
- - All dimensions are inside clear finished dimensions.



#### **PROPRIETARY AND CONFI**

- THE INFORMATION CONTAINED DRAWING IS THE SOLE PROPE PRECISION LIFT INDUSTRIES, ANY REPRODUCTION IN PART WHOLE WITHOUT THE WRIT PERMISSION OF PRECISION INDUSTRIES, LLC IS PROHIBI



### **Elevator Shaft Requirements:**

Pit: 12" Width: 58" Min Depth: 49" Min 51" Max

<u>Cab</u> 80"	<u>Overhead</u> 102"
84"	106"
95"	117"

		NAME	DATE	PROJECT N	AME			
	Filled By							
LE	By signing below, you are authrorizing this job to be released for production as listed.		PROJECT LOCATION					
DENTIAL	Release for pro	duction		COMMENTS:				
ED IN THIS ERTY OF , LLC. OR AS A ITTEN	PO#			SIZE DWG.	<sup>NO.</sup> 4836	R		REV.
N LIFT BITED.				SCALE 1:16	-1000	/ 1\	SHEET 13 OF 2	<u></u>
ILD.				SCALE 1.10			SHEET 13 OF 2	-

## Standard 5442L Package Specs:

- Rails stack on rear side of elevator shaft 54" wide x 42" Deep Platform Size, 80" Height 3/4" finished floor allowance, 3/4" birch subfloor
- Aluminum platform 2 LED cab lights, automatic on/off Brushed aluminum fixtures
- •
- Emergency Phone Standard Birch wall finish
- White accordion gate
- Honeywell door interlocks
- Swing doors and jambs by others. •

#### **Available Options:**

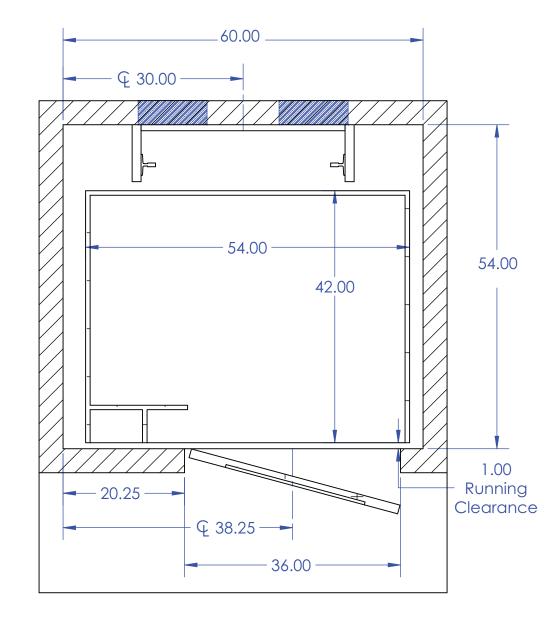
- Clear accordion gate
- 4 LED lights
- Automatic Gate Operator
- Battery Lowering w/ Emergency Lighting Flush mount door jamb kit •



AmeriGlide

Accessibility

Solutions



- All swing doors must comply with ASME 17.1, National Elevator Code, 3 x 5 rule or 3/4" x 3" as required by local jurisdiction. Minimum shaft sizes shown.

٠

٠

•

•

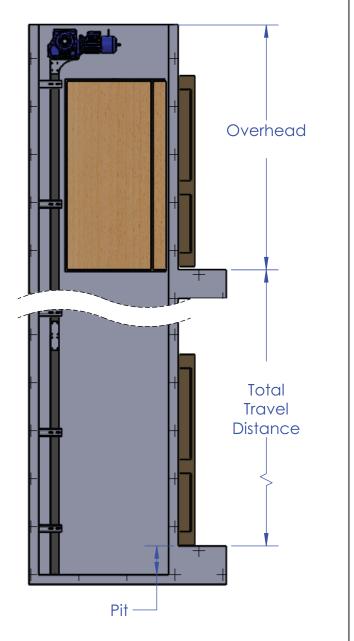
•

- Consult factory for changes to door swing or offset location. See Rail Bracket Detail sheet for anchoring and support details. See Electrical Requirement sheet for electrical requirements.
- - All dimensions are inside clear finished dimensions.



#### **PROPRIETARY AND CONFI**

- THE INFORMATION CONTAINE DRAWING IS THE SOLE PROPE PRECISION LIFT INDUSTRIES, ANY REPRODUCTION IN PART WHOLE WITHOUT THE WRI PERMISSION OF PRECISION INDUSTRIES, LLC IS PROHIBI



### **Elevator Shaft Requirements:**

Pit: 12" Width: 60" Min Depth: 54" Min 56" Max

<u>Cab</u>	<u>Overhead</u>
80"	102"
84"	106"
95"	117"
95"	117"

		NAME	DATE	PROJECT NAME
	Filled By			
LE	By sign authro released f	ing below, prizing this joi or productio	you are b to be on as listed.	PROJECT LOCATION
DENTIAL	Release for production			COMMENTS:
ed in this Perty of 5, llc. 1 or as a Itten N lift	PO#			SIZE DWG. NO. 5442L REV.
BITED.				SCALE 1:16 SHEET 16 OF 2

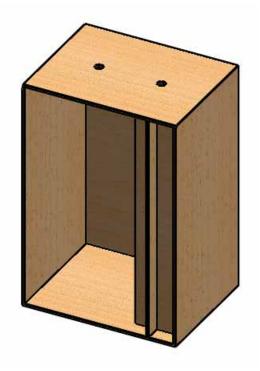
## Standard 5442R Package Specs:

- Rails stack on rear side of elevator shaft 54" wide x 42" Deep Platform Size, 80" Height 3/4" finished floor allowance, 3/4" birch subfloor

- Aluminum platform 2 LED cab lights, automatic on/off Brushed aluminum fixtures
- •
- Emergency Phone Standard Birch wall finish
- White accordion gate
- Honeywell door interlocks
- Swing doors and jambs by others. •

#### **Available Options:**

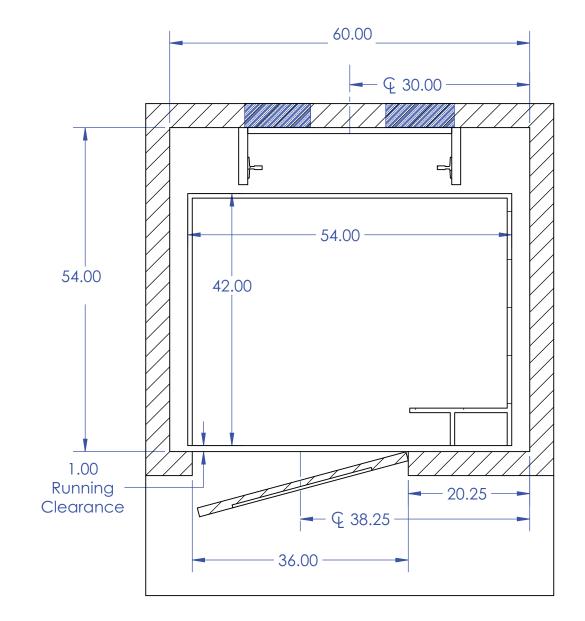
- Clear accordion gate
- 4 LED lights
- Automatic Gate Operator
- Battery Lowering w/ Emergency Lighting Flush mount door jamb kit •



AmeriGlide

Accessibility

Solutions



- All swing doors must comply with ASME 17.1, National Elevator Code, 3 x 5 rule or 3/4" x 3" as required by local jurisdiction. Minimum shaft sizes shown.

٠

•

•

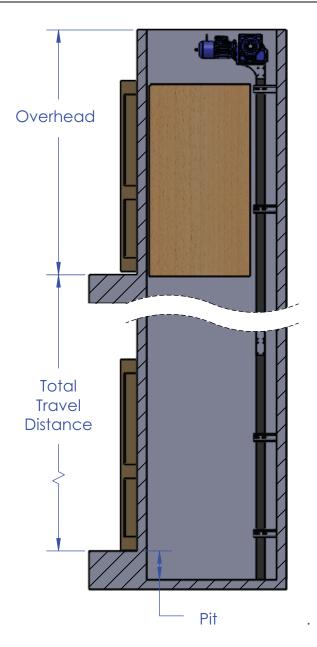
•

- Consult factory for changes to door swing or offset location. See Rail Bracket Detail sheet for anchoring and support details. See Electrical Requirement sheet for electrical requirements.
- - All dimensions are inside clear finished dimensions.



#### **PROPRIETARY AND CONFI**

THE INFORMATION CONTAINED DRAWING IS THE SOLE PROPE PRECISION LIFT INDUSTRIES, ANY REPRODUCTION IN PART WHOLE WITHOUT THE WRIT PERMISSION OF PRECISION INDUSTRIES, LLC IS PROHIBI



# **Elevator Shaft Requirements:**

Pit: 12" Width: 60" Min Depth: 54" Min 56" Max

<u>Cab</u>	Overhead
80"	102"
84"	106"
95"	117"
95"	117"

		NAME	DATE	PROJECT N	AME				
	Filled By								
LE	By signing below, you are authrorizing this job to be released for production as listed.		PROJECT LOCATION						
DENTIAL	Release for production			COMMENTS:					
ED IN THIS ERTY OF 5, LLC. OR AS A	PO#			SIZE DWG.	NO.		_		REV.
ITTEN N LIFT				Α		<u>5442</u>	R		
BITED.				SCALE 1:16				SHEET 15 OF 2	2